







RoHS complian PØE

> Armstrong COMPATIBI F

FEATURES



PERFORMANCE

- · Lengths coordinates with Woodworks® Grille ceiling panel
- Up to 109lm/W
- High performance opal cover
- Remote mountable LED driver
- Damp rated

WoodWorks® Grille Ceiling System Integration

Grille Panel

Armstrong" WoodWorks"	Integrated Light Connection	PANO Integration Bracke
Grille ceiling panel	Clip by Armstrong® Ceilings	included with PANO
		0



REMOTE MOUNTING

Quick and easy electrical connection

REMOTE MOUNTING



Catalog Number Example

PANO2-WWG-BL-PS-OP-27K-C80-UNV-010V-0300LF-ST-04FT

А	В	С	D	Е	F	G	Н	I.	J	L	Μ

A	RANGE
---	-------

PANO 2" PANO2

CEILING TYPE

WoodWorks® Grille	WWG
, , , , , , , , , , , , , , , , , , , ,	0
	please contact your Armstrong [®] c rep for the Integrated Light Conne

G COLOR

White	WH
Black	ΒL

D POWER FEED LENGTH

4' standard integrated	ΡS
10' medium remote option	ΡM
30'long remote option	ΡL
power feed distance denotes second wiring from detachable driver box to ture; driver box comes with a 6 ft cor for primary wiring	fix-

G LENS

ΟP HP opal cover

G ССТ	
2700 K	2 7 K
3000K	3 0 K
3500 K	3 5 K
4000 K	4 0 K
Custom CCT	ХХК

G CRI

CRI > 80	C 8 0
CRI > 90	C 9 0

DIMMING 0-10V 1% 010V Lutron EcoSystem LES1 Quantum, Vive, GRAFIK Eye, HomeWorks Power over ethernet POEC consult customer service for compatibility Custom dimming XXXX consult customer service for compatibility

UNV

OUTPUT LM/FT

O VOLTAGE

120V / 277V

0300LF
0425LF
0600LF

CIRCUIT / EM

Single circuit * leave blank

SHAPE / PATTERN

Linear / straight S	Г
---------------------	---

O DIMENSIONS IN FT

6' fixture 0 6 F 1	fixture replaces full ler	ngth of ceiling
	8' fixture	08F1
4' fixture 04 F 1	6' fixture	06F1
	4' fixture	04F1

panel; please see table on next page and fixture length dimensions



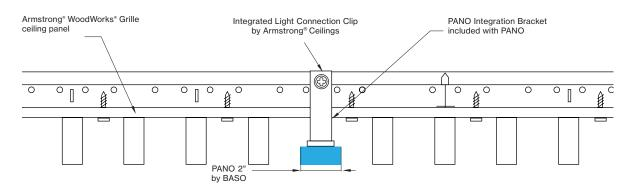
Technical data

	SIZE TYPE	LED COLOR TEMPERATURE	INPUT WATTS	DELIVERED LM TOTAL	LIGHT DISTRIBUTION	DELIVERED LUMEN DIRECT	OPTICAL EFFICIENCY	LUMINAIRE EFFICACY
PANO 2" e LED	8' opal	40K	20.3W	2200 lm	100% down	2200 lm	70%	1081m/W
e ² LED	8' opal	40K	31.2 W	3400 lm	100% down	3400 lm	70%	1091m/W
e ²⁺ LED	8' opal	40K	44.7 W	4800 lm	100% down	4800 lm	70%	<u>107lm/W</u>

for 27 K, 30 K or 35 K multiply Im value by 0.96

WoodWorks® Grille Ceiling System Integration

(for more ceiling options, please see CEILING OPTIONS pages)



Available lengths for ceiling types

CEILING TYPE	2FT	4FT	6FT	8FT
WoodWorks [®] Grille Tegular % ₁₆	23.375"	47.375"	n/a	n/a
WoodWorks [®] Grille Tegular ¹⁵ /16	23"	47"	n/a	n/a
WoodWorks [®] Grille Classic	23"	47"	71"	95"
WoodWorks® Grille Forte	*23"	47"	71"	95"
WoodWorks [®] Linear Solid Wood panels	*23"	*47"	*71"	95"
WoodWorks® Linear Veneered panels	*23"	*47"	*71"	95.25"

*Woodworks ceilings are not available in this length. Wood panels need to be cut in the field to fit this length.

INTEGRATED LIGHT CONNECTION CLIP

Armstrong® Ceilings Integrated Light Connection Clip	visit ongceilings.com /linearlighting
---	---

please contact your Armstrong Ceilings rep

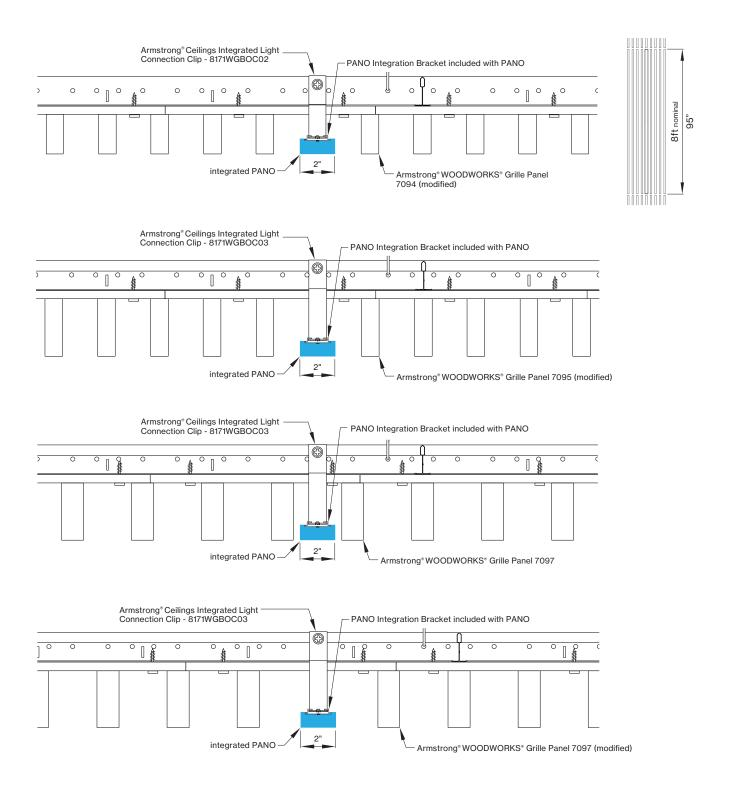
WoodWorks® ceiling systems

BASO PANO is only approved for Armstrong[®] WoodWorks Grille Tegular 9/16, WoodWorks Grille Tegular 15/16, WoodWorks Grille, WoodWorks Linear Solid Wood panels and WoodWorks Linear Veneered panels ceiling systems. Refer to armstrongceilings.com for installation instructions related to the ceiling products.

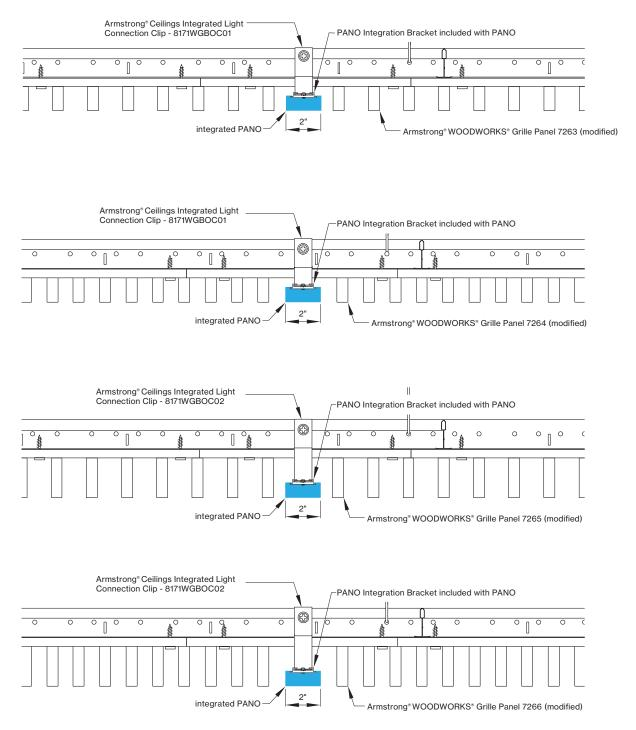
PANO 2"

WWG - ARMSTRONG® WOODWORKS® GRILLE PANELS

WWG



WWG - ARMSTRONG° WOODWORKS° GRILLE PANELS cont'd



PANO mounting instructions

Get access to the PANO mounting instructions faster by scanning the QR code.

https://www.basolighting.com/ resources/mounting-instructions/ pano

